# LESSON 3 – FRACTION ADDITION & SUBTRACTION

#### INTRODUCTION

In this lesson, we will concentrate on combining fractions through addition and subtraction (and save multiplication and division for the NEXT lesson!). When combining fractions through addition or subtraction, the idea of "unit fractions" and "copies of unit fractions" takes center stage. Look for this phrasing as you work through the MiniLesson.

The table below shows the specific whole-number related objectives that are the achievement goal for this lesson. Read through them carefully now to gain initial exposure to the terms and concept names for the lesson. Refer back to the list at the end of the lesson to see if you can perform each objective.

Lesson Objective	Examples
Add and subtract fractions with like denominators.	1, 2, YT3
Add and subtract fractions with unlike denominators.	4, 5, YT6, 10, 11
Add and subtract mixed numbers.	7, YT8, 12, YT13
Explain the difference between CD, LCM, & LCD	WE9
Solve applications using fraction addition and subtraction.	14, YT15
Use correct order of operations when adding/subtracting fractions	16, YT17

The key terms listed below will help you keep track of important mathematical words and phrases that are part of this lesson. Look for these words and circle or highlight them along with their definition or explanation as you work through the MiniLesson.

- Fraction
- Unit Fraction
- Common Denominator
- Least Common Denominator (LCD)
- Least Common Multiple (LCM)
- Mathematical operations
- PEMDAS

# LESSON CHECKLIST

Use this page to track required components for your class and your progress on each one.

Component	Required? Y or N	Comments	Due	Score
Mini-Lesson				
Online Homework				
Online Quiz				
Online Test				
Practice Problems				
Lesson Assessment				

# MINILESSON

#### ADDING/SUBTRACTING FRACTIONS WITH LIKE DENOMINATORS

Suppose Josh ordered a pizza and sat down to watch football. The pizza was cut into 6 equal slices. During the first half of the game, he ate one slice and during the second half, he ate another. How much of the pizza did Josh eat?

2 slices out of 6 or  $\frac{2}{6} = \frac{1}{3}$  of the pizza. (Remember to fully reduce!)

We can also look at it another way. Since the pizza was divided into 6 pieces, the "units" of the pizza division were sixths. The fraction  $\frac{1}{6}$  is a *unit fraction*. How many copies of the  $\frac{1}{6}$  size pieces did he eat? He ate 2 separate  $\frac{1}{6}$ -size pieces so he ate:

$$\frac{1}{6} + \frac{1}{6} = \frac{2}{6} = \frac{1}{3}$$
 of the pizza.



1 whole pizza



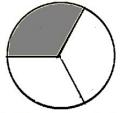
1 whole pizza equals 6 copies of 1/6 of a pizza



Josh ate 2 copies of 1/6 of a pizza or 2/6 of a pizza



The white portion shows how much Josh ate



The shaded portion is equivalent to what Josh ate 2/6 of the pizza equals 1/3 of the pizza

#### **Basic Arithmetic**

Let's see how the example above helps us with the problems below.

**Example 1:** Add. Write your answer in simplest form.

a. 
$$\frac{5}{12} + \frac{2}{12} =$$
 b.  $\frac{3}{8} + \frac{7}{8} =$ 



**Example 2:** Subtract. Write your answer in simplest form.

a. 
$$\frac{5}{8} - \frac{1}{8} =$$
 b.  $\frac{11}{12} - \frac{7}{12} =$ 

# YOU TRY

3. Perform the indicated operations.	Write your answer in simplest form.
a. $\frac{4}{9} + \frac{2}{9} =$	b. $\frac{12}{13} - \frac{6}{13}$

#### ADDING/SUBTRACTING FRACTIONS WITH UNLIKE DENOMINATORS

Let's look at another situation. Suppose Josh had two trays of brownies to serve for desert at an upcoming party. One tray had chocolate brownies and the other had butterscotch.

The chocolate tray was cut into 12 equal pieces and the butterscotch tray into 6 equal pieces (big brownies!). Josh ate one brownie from each tray before his guests arrived. What fraction of the brownies on each tray did Josh eat? Josh ate:

$$\frac{1}{12}$$
 of the chocolate brownie tray  $\frac{1}{6}$  of the butterscotch brownie tray

What fraction of the brownies on a single tray did Josh eat? Josh ate:

$$\frac{1}{12} + \frac{1}{6}$$
 of the brownies on a single tray

Hmmm...how do we combine those? Did Josh eat  $\frac{2}{18} = \frac{1}{9}$  of the brownies? No, that does not make sense. What if we divide the butterscotch tray into 12 pieces just like the chocolate tray? Josh originally had  $\frac{1}{6}$  of the butterscotch tray, which would be the same

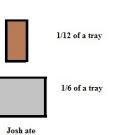
as  $\frac{2}{12}$  of the tray. Now can we combine the amounts?


$$\frac{1}{12} + \frac{2}{12} = \frac{3}{12}$$

Yes! Now that makes more sense. Josh ate  $\frac{1}{12}$  of the brownies on one tray and  $\frac{2}{12}$  of the brownies on the other tray for a total of  $\frac{3}{12}$  of the brownies on a single tray.

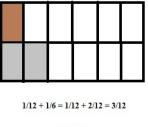


12 copies of 1/12 of a tray Chocolate





6 copies of 1/6 of a tray Butterscotch



Josh ate

#### **Basic Arithmetic**

What we learned from the brownie example on the previous page is that to add two fractions they must have the same (common) denominator. Let's see how this works with some additional examples.

**Example 4:** Add. Start by identifying a common denominator (CD). Write your answer as both an improper fraction and a mixed number if possible.

a. 
$$\frac{1}{2} + \frac{2}{3} =$$
 b.  $\frac{3}{8} + \frac{5}{6} =$ 



**Example 5:** Subtract. Start by identifying a common denominator (CD). Write your answer as both an improper fraction and a mixed number if possible.

a. 
$$\frac{2}{3} - \frac{1}{2} =$$
 b.  $\frac{3}{4} - \frac{2}{5} =$ 

### YOU TRY

6. Perform the indicated operations. Start by identifying a common denominator (CD). Write your answer as both an improper fraction and a mixed number if possible.

a. 
$$\frac{4}{5} + \frac{3}{8} =$$
 b.  $\frac{4}{5} - \frac{11}{15} =$ 

Rules for adding or subtracting fractions.

- 1. To add or subtract fractions with LIKE denominators, add or subtract the numerators as indicated and place over the like denominator. Reduce if possible.
- 2. To add or subtract fractions with UNLIKE denominators, obtain a common denominator then follow step 1 above. Be sure to reduce if possible.

Let's see how these rules work when we start using mixed numbers.

## ADDING AND SUBTRACTING MIXED NUMBERS

**Example 7:** Perform the indicated operation. Start by identifying a common denominator (CD). Write your answer as both an improper fraction and a mixed number if possible.

a. 
$$1\frac{1}{5} + 2\frac{2}{3} =$$
 b.  $4\frac{3}{5} - 1\frac{5}{6} =$ 

# YOU TRY

8. Perform the indicated operation. Start by identifying a common denominator (CD). Write your answer as both an improper fraction and a mixed number if possible.

a. 
$$4\frac{1}{3} - 1\frac{3}{4} =$$
 b.  $6\frac{1}{2} + 3\frac{5}{8} =$ 

# LCM vs. LCD vs. CD

Worked Example 9: Let's distinguish between three vocabulary terms related to fractions.

- LCD = Least Common Denominator
- LCM = Least Common Multiple
- CD = Common Denominator

Problem: Add $\frac{1}{2} + \frac{1}{8}$	To start this problem, what we need is a <i>Common Denominator</i> ( <i>CD</i> ) of the denominators 2 and 8. What number works? Well, we need a number that is divisible by both 2 and 8. Let's try 2 times 8, which is 16. That works and guides the solution below:
Step 1 $\frac{1}{2} + \frac{1}{8}$ 1.8 1.2	Step 1: Original problem Step 2: Determine the multiplier to convert each fraction to the
Step 2 = $\frac{1 \cdot 8}{2 \cdot 8} + \frac{1 \cdot 2}{8 \cdot 2}$	common denominator Step 3: Convert each fraction to the common denominator
Step 3 = $\frac{8}{16} + \frac{2}{16}$	Step 4: Combine the numerators over the common denominator then reduce to the final result.
Step 4 $=\frac{10}{16} = \frac{5}{8}$	

However, notice that we had to reduce at the end. Let's try another track. Let's first find the LCM or Least Common Multiple of the denominators 2 and 8. Remember how that was done previously? List multiples of 2 and 8 to find the first one in common:

2: 2, 4, 6, **8**, 10, 12, 14, 16... and 8: **8**, 16, 24, 32,....

We can see that 8 is the LCM of 2 and 8. It is the smallest number that both 2 and 8 divide into evenly. Thus, it also fits the definition of the *LCD* or *Least Common Denominator*. LCD and LCM are really equal in a sense. Let's see what happens when we use the LCD:

Step 1 $\frac{1}{2} + \frac{1}{8}$	We get the same result as above AND in fewer steps
Step 2 = $\frac{1 \cdot 4}{2 \cdot 4} + \frac{1}{8}$	with no reducing required at the end. So, the motto is, use the LCD whenever possible and remember that the LCD and the LCM are the same number.
Step 3 $=\frac{4}{8} + \frac{1}{8} = \frac{5}{8}$	

# SPECIAL CASES/CONFUSING SITUATIONS

Each of the examples below displays a little "oddity" or unusual situation that you may not be sure how to deal with the first time you see it. Refer back to these examples as needed while completing the HW or Practice problems.



**Example 10:** What if your numerator ends up being 0?

 $\frac{3}{5} - \frac{9}{15}$ 



Example 11: What if your numerator ends up the same as your denominator?

 $\frac{1}{4} + \frac{6}{8}$ 



**Example 12:** What if your numerator is a multiple of your denominator?

 $2\frac{1}{3} + 3\frac{4}{6}$ 

### YOU TRY

13. Perform the indicated operation.	Write your answer in simplest form.	
a. $4\frac{2}{3} - 3\frac{4}{6}$	b. $4\frac{1}{3} + 2\frac{2}{3}$	



# APPLICATIONS OF FRACTION ADDITION

**Example 14:** In a bag of 100 M & M's, 30 are brown, 20 are yellow, 20 are red, 10 are green, 10 are orange, and 10 are blue. What fraction of the M & M's are brown, or blue?

GIVEN:

GOAL:

MATH WORK:

CHECK:

FINAL RESULT AS A COMPLETE SENTENCE:

# YOU TRY

15. On a recent trip, Robert flew $4\frac{2}{3}$ hours on his first flight and $12\frac{1}{2}$ hours on his
second flight. How many hours was he in the air? Leave your final answer as a mixed number.
GIVEN:
GOAL:
MATH WORK:
CHECK:
FINAL RESULT AS A COMPLETE SENTENCE:

# ORDER OF OPERATIONS WITH FRACTIONS

Remember our order of operations from Lesson 1? We will use the same order when working with fraction expressions that involve multiple operations.

Р	Simplify items inside Parenthesis (), brackets [] or other grouping symbols first.
E	Simplify items that are raised to powers (Exponents)
М	Perform Multiplication and Division next
D	(as they appear from Left to Right)
Α	Perform Addition and Subtraction on what is left.
S	(as they appear from Left to Right)

**Example 16:** Use order of operations to simplify the expression showing all possible steps.

a. 
$$\frac{5}{8} + \frac{3}{4} - \frac{4}{5} =$$
 b.  $\left(3 - \frac{1}{4}\right) - \left(\frac{1}{3} + \frac{1}{15}\right) =$ 

# YOU TRY

17. Perform the indicated operations. Write your answer in simplest form. If applicable, write your answer as *both* an improper fraction *and* a mixed number.

$$\left(\frac{1}{5} + \frac{1}{15}\right) + \left(\frac{7}{8} - \frac{1}{4}\right) =$$